

## **UTILICO INVESTMENTS LIMITED**

October 2013

**ABOUT US:** Utilico Investments Limited is a Bermuda registered closed end investment company, listed on the London Stock Exchange. Registered No. 39480 **OBJECTIVE:** To maximise shareholder returns by identifying and investing in investments where the underlying value is not reflected in the market price.

**INVESTMENT APPROACH:** To seek to invest in undervalued investments. This perceived undervaluation may arise from any number of factors, including technological, market motivation, prospective financial engineering opportunities, competition or shareholder apathy. The Company has the flexibility to make investments in a wide range of sectors and markets.

Manager & Secretary: ICM Limited Registered Office: Trinity Hall, 43 Cedar Avenue, Hamilton HM 12, Bermuda UK Contact: Telephone: 01372 271 486 Fax: 01372 271 495

ORDINARY SHARES	
NAV at launch of UIT	99.47p
NAV (cum income)	170.54p
Share Price	145.00p
(Discount)/Premium to Diluted NAV	(15.0%)
Annual average compound return (including dividends)*	8.2%
Historic Dividend Yield	6.9%
Shares in issue	99,157,214
Ticker	UTL.L

<sup>\*</sup>Proforma based on capital structure at launch of UIT

ZDP SHARES	2014	2016	2018
Accrued Capital Entitlement	156.28p	156.28p	113.13p
Share Price	161.00p	169.88p	116.63p
(Discount)/Premium to NAV	3.0%	8.7%	3.1%
ZDP Cover*	3.31x	1.93x	1.42x
Yield to Redemption*	4.1%	4.3%	6.6%
ZDP Redemption Value	167.60p	192.78p	160.52p
Shares in issue	47,500,000	47,500,000	49,842,413
Ticker	UTLB.L	UTLC.L	UTLD.L

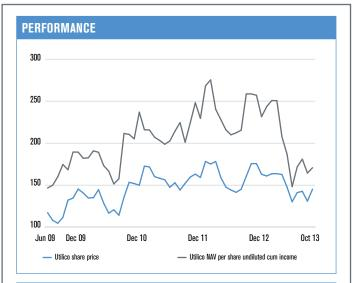
<sup>\*</sup>Based on final redemption values

CAPITAL STRUCTURE	
Gross Assets less Current Liabilities	£426.3m
Bank and other Debt	£52.7m
ZDP shares 2014	£74.4m
ZDP shares 2016	£74.4m
ZDP shares 2018	£55.7m
Shareholders' Funds (Ordinary Shares)	£169.1m
Gearing* (based on AIC definition)	152.1%

 $<sup>^{\</sup>star}$  GEARING AIC – standardised gearing calculation as recommended by the AIC is now based on net assets

KEY DATES	
Launch Date*	Aug 2003
Year End	30 June
AGM Date	November
Ex-Dividend Dates	September, November, February & May
Dividend Paid Dates	October, December, March & June
2014 ZDP Shares Expiry	31 Oct 14
2016 ZDP Shares Expiry	31 Oct 16
2018 ZDP Shares Expiry	31 Oct 18

<sup>\*</sup> Utilico Investment Trust plc ("UIT") – Utilico Investments Limited's predecessor



PERFORMANCE (total return including dividends)					
	1 month	3 months	1 year	3 years	Inception
Share Price	13.8%	5.5%	(11.7%)	11.1%	118.2%
Net Asset Value	6.1%	1.6%	(30.1%)	(6.9%)	113.6%

ROLLING 12 MO	NTH PERFO	RMANCE	(total returi	n including (	dividends)
12 months to	Oct 13	Oct 12	Oct 11	Oct 10	Oct 09
Share Price	(11.7%)	14.4%	9.5%	25.2%	17.3%
Net Asset Value	(30.1%)	18.5%	10.5%	32.2%	33.0%

# **INVESTMENT MANAGER**

Utilico Investments Limited is managed by ICM Limited. ICM is a Bermuda company and has assets under management of  $\mathfrak L1.5$ bn. Further information regarding ICM Limited is available on the company's website at **www.icm.bm** 

TEAM	BOARD
Duncan Saville	Roger Urwin
Charles Jillings	Peter Burrows
Jacqueline Broers	Michael Collier
Jonathan Groocock	Warren McLeland
Mark Lebbell	Eric Stobart
Ross Wilding	

MANAGEMENT & ADMI	NISTRATIVE FEES
Investment Adviser Fee	0.5%
Administration Fee	£295k
Performance Fee	15% of the outperformance over benchmark subject to "high water" mark





## UTILICO INVESTMENTS LIMITED



### **PERFORMANCE**

Utilico's cum income NAV was up 3.8% during October from 164.24p to 170.54p. The total return including the 3.75p dividend paid during October was 6.1%. This compares favourably with the 4.3% gain in the FTSE All Share Total Return Index over the same period.

October commenced with a US Government shutdown and political deadlock in Washington DC over an extension to the Federal Debt Ceiling. The uncertainty weighed on markets in the first half of the month. When an agreement was finally reached, US stock markets soared with the Dow Jones and the S&P 500 ending 8.5% and 6.7% respectively above their intra-month lows. Both indices recorded all time highs towards the end of the month.

Sterling weakened 0.8% against the US Dollar, 0.9% against the Euro, 2.0% against the Australian Dollar and 0.4% against the New Zealand Dollar

Commodity prices ended the month broadly flat. The gold price was down 0.4% to US\$1,323/oz and Brent Crude Oil rose 0.4% in October.

#### **PORTFOLIO**

Nine of the top ten constituents (on a look through basis) remained the same, although there were some changes in weightings and positions. Malaysia Airports, UEM's largest holding, entered the top 10, replacing Searcest

Malaysia Airports' share price rose 10.8% during the month and the value in Sterling terms additionally benefited from a 4.0% appreciation of the Malaysian Ringgit.

UEM's share price rose 9.0%, due to good NAV performance (up 5.0%) and a narrowing of the company's discount.

Resolute Mining shares were unchanged at A\$0.64. Infratil's shares advanced 0.2%.

### **DEBT & CASH**

Bank debt was unchanged in the month, with the full \$50m facility drawn down. As last month, this is comprised of \$39.4m and US\$16m.

Purchases totalled £5.2m and sales were £10.1m.

### OTHER

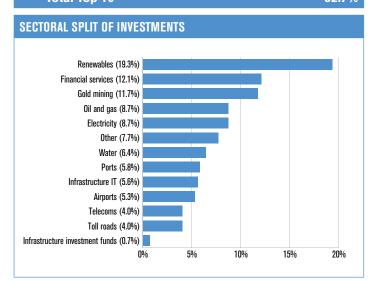
Utilico's ordinary shares increased in value by 10.9% during the month to end October at 145.00p. Including the dividend paid during the month, the total share price return was 13.8%.

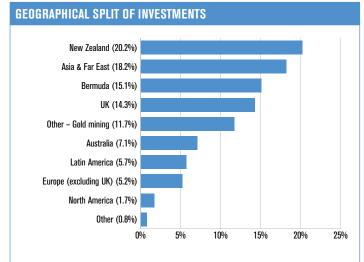
A first quarterly dividend in respect of the year to June 2014 of 1.875p per share was declared and will be paid on 22 November 2013 to shareholders on the register on 8 November 2013.

Utilico sold 4.2m 2018 ZDP shares during the month at 112.75p and has no further holding of 2018 ZDP shares.

There were gains in the prices of all of the ZDP instruments. The 2014 ZDPs gained 0.1%, the 2016 ZDP shares gained 1.0% and the 2018 ZDP shares gained 2.2%.

TOP	TEN HOLDINGS ON A LOOK THROUGH BASIS	
		% of gross assets
1	Resolute Mining Limited	10.6%
2	TrustPower Limited	10.1%
3	Bermuda National Limited	9.2%
4	Renewable Energy Generation Limited	4.7%
5	Vix Group (unlisted)	4.4%
6	Infratil Energy Australia Pty Ltd	3.6%
7	Wellington International Airport Limited	2.8%
8	Z Energy Limited	2.7%
9	Malaysia Airport Holdings Berhad	2.4%
10	NZ Bus	2.2%
	Total Top 10	52.7%





This document is only directed at persons in the United Kingdom who are investment professionals as defined in Article 19 of the Financial Services and Markets Act 2000 (Financial Promotion) Order 2005, high net worth companies, unincorporated associations and other persons as defined in Article 49 of that Order or others to whom this document can lawfully be distributed or given, inside the United Kingdom, without approval of an authorised person. Any other person should not rely on it or act on it and any investment or investment activity to which it relates will not be engaged in with them

The information presented on this factsheet is solely for information purposes and is not intended to be, and should not be construed as, an offer or recommendation to buy and sell investments. If you are in any doubt as to the appropriate course of action, we would recommend that you consult your own independent financial adviser, stockbroker, solicitor, accountant or other professional adviser.

Past performance is no guide to the future. The value of investments and the income from them may go down as well as up and investors may not get back the full amount they originally invested. The information presented has been obtained from sources believed to be reliable but no representation or warranty is given or may be implied that they are accurate or complete.