



ABOUT US: Utilico Investments Limited is a Bermuda registered closed end investment company, listed on the London Stock Exchange. Registered No. 39480 **OBJECTIVE:** To maximise shareholder returns by identifying and investing in investments where the underlying value is not reflected in the market price.

INVESTMENT APPROACH: To seek to invest in undervalued investments. This perceived undervaluation may arise from any number of factors, including technological, market motivation, prospective financial engineering opportunities, competition or shareholder apathy. The Company has the flexibility to make investments in a wide range of sectors and markets.

March 2014

ORDINARY SHARES	
NAV at launch of UIT	99.47p
NAV (cum income)	141.91p
Share Price	119.00p
(Discount)/Premium to Diluted NAV	(16.1%)
Annual average compound return (including dividends)*	6.7%
Historic Dividend Yield	6.3%
Shares in issue	99,157,214
Ticker	UTL.L

*Based on final redemption values

ZDP SHARES	2014	2016	2018
Accrued Capital Entitlement	160.87p	160.87p	116.45p
Share Price	165.25p	174.25p	119.00p
(Discount)/Premium to NAV	2.7%	8.3%	2.2%
ZDP Cover*	3.73x	1.94x	1.37x
Yield to Redemption*	2.4%	4.0%	6.7%
ZDP Redemption Value	167.60p	192.78p	160.52p
Shares in issue	47,500,000	47,500,000	49,842,413
Ticker	UTLB.L	UTLC.L	UTLD.L

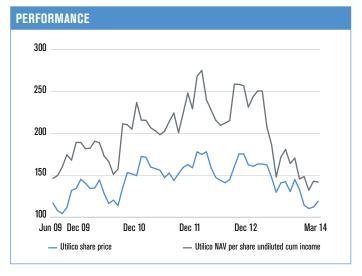
*Based on final redemption values

CAPITAL STRUCTURE	
Gross Assets less Current Liabilities	£371.2m
Bank and other Debt	£20.0m
ZDP shares 2014	£76.5m
ZDP shares 2016	£76.6m
ZDP shares 2018	£57.4m
Shareholders' Funds (Ordinary Shares)	£140.7m
	£371.2m
Gearing* (based on AIC definition)	163.8%

*GEARING AIC – standardised gearing calculation as recommended by the AIC is now based on net assets

KEY DATES	
Launch Date*	Aug 2003
Year End	30 June
AGM Date	November
Ex-Dividend Dates	September, November, February & May
Dividend Paid Dates	October, December, March & June
2014 ZDP Shares Expiry	31 Oct 14
2016 ZDP Shares Expiry	31 Oct 16
2018 ZDP Shares Expiry	31 Oct 18

 $^{^\}star$ Utilico Investment Trust plc ("UIT") – Utilico Investments Limited's predecessor



PERFORMANCE (total return including dividends)					
	1 month	3 months	1 year	3 years	Inception
Share Price	7.7%	5.6%	(22.6%)	(10.6%)	92.3%
Net Asset Value	0.5%	(3.2%)	(40.3%)	(19.8%)	88.6%

ROLLING 12 MONTH PERFORMANCE (total return including dividends)					
12 months to	Mar 14	Mar 13	Mar 12	Mar 11	Mar 10
Share Price	(22.6%)	(2.7%)	15.5%	31.1%	72.0%
Net Asset Value	(40.3%)	8.4%	19.3%	17.4%	48.8%

INVESTMENT MANAGER

Utilico Investments Limited is managed by ICM Limited. ICM is a Bermuda company and has assets under management of £1.5bn. Further information regarding ICM Limited is available on the company's website at www.icm.bm

TEAM	BOARD
Charles Jillings	Roger Urwin
Duncan Saville	Peter Burrows
Jacqueline Broers	Michael Collier
Jonathan Groocock	Warren McLeland
Mark Lebbell	Eric Stobart

MANAGEMENT & ADMINISTRATIVE FEES			
Investment Adviser Fee	0.25%		
Administration Fee	£295k		
Performance Fee	15% of the outperformance over benchmark subject to "high water" mark		



FURTHER INFORMATION regarding Utilico Investments Limited is available on the Company's website at: www.utilico.bm



Managed by ICM Limited

PERFORMANCE

Utilico's cum income NAV total return was a positive 0.5% during March, including the second quarter 1.875p dividend paid in the month, ending the month at 141.91p. This positive performance was in contrast to the FTSE All Share Total Return Index which declined by 2.6% in the month.

Stock markets were somewhat mixed in March. The FTSE 100 fell 3.1%, the DAX fell 1.4% and the S&P 500 was up 0.7%. The Federal Reserve continues to taper its Quantitative Easing programme. The Fed's Chairwoman, Janet Yellen, indicated during the month that the stimulus programme could "end this fall" and that US benchmark interest rates may be expected to rise around six months later.

There were ongoing political issues in Eastern Europe with Russia laying claim to the Crimean peninsula and concerns that Moscow could invade eastern Ukraine. In China, there were worries over slowing growth and continuing concerns over a perceived credit bubble.

Sterling weakened against most currencies during the month, with the Australian Dollar gaining 4.1%, the New Zealand Dollar gaining 3.9% and the USD gaining 0.5%. Gold rose during the first half of the month, but declined in the second half, ending the month down 3.2% at \$1284.01/oz.

PORTFOLIO

The constituents of the top ten were unchanged during March although there were changes in positions.

The share prices of Infratil and Somers Limited both rose, by 2.7% and 2.1% respectively. There were declines of 2.5% for Resolute Mining, 0.6% in Renewable Energy Generation, 2.2% in Augean and 6.4% in RHJ International.

The prices of Zeta Resources and Bermuda First Investment Company were unchanged.

Purchases during March totalled £0.9m and there were no realisations during the period.

DEBT & CASH

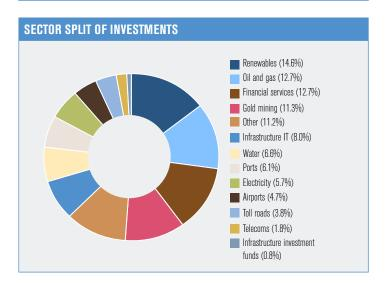
Bank debt reduced to \$19.8m, which was drawn as \$15.0m Sterling and US\$ 8.0m.

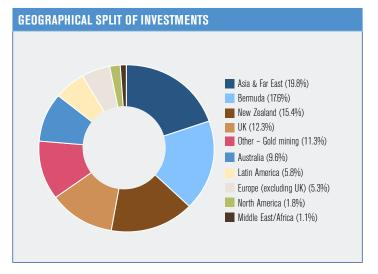
OTHER

Utilico's ordinary share price rose 6.0% to end the month at 119.00p, with the discount narrowing from 21.5% to 16.1%

All of the ZDP shares advanced during the month, with the 2014 ZDP shares up 0.1%, the 2016 ZDP shares up 1.1% and the 2018 ZDP shares up 0.2%.

TOI	P TEN HOLDINGS	
		% of gross assets
1	Utilico Emerging Markets Limited	27.6%
2	Infratil Limited	15.5%
3	Somers Limited	10.5%
4	Resolute Mining Limited	10.5%
5	Vix Limited (unlisted)	6.5%
6	Zeta Resources Limited	5.9%
7	Bermuda First Investment Company Limited	4.0%
8	Renewable Energy Generation Limited	3.4%
9	Augean plc	2.3%
10	RHJ International	1.7%
	Total Top 10	87.9%





This document is only directed at persons in the United Kingdom who are investment professionals as defined in Article 19 of the Financial Services and Markets Act 2000 (Financial Promotion) Order 2005, high net worth companies, unincorporated associations and other persons as defined in Article 49 of that Order or others to whom this document can lawfully be distributed or given, inside the United Kingdom, without approval of an authorised person. Any other person should not rely on it or act on it and any investment or investment activity to which it relates will not be engaged in with them

The information presented on this factsheet is solely for information purposes and is not intended to be, and should not be construed as, an offer or recommendation to buy and sell investments. If you are in any doubt as to the appropriate course of action, we would recommend that you consult your own independent financial adviser, stockbroker, solicitor, accountant or other professional adviser.

Past performance is no guide to the future. The value of investments and the income from them may go down as well as up and investors may not get back the full amount they originally invested. The information presented has been obtained from sources believed to be reliable but no representation or warranty is given or may be implied that they are accurate or complete.