

UTILICO INVESTMENTS LIMITED

March 2013

ABOUT US: Utilico Investments Limited is a Bermuda registered closed end investment company, listed on the London Stock Exchange. Registered No. 39480 **OBJECTIVE:** To maximise shareholder returns by identifying and investing in investments where the underlying value is not reflected in the market price.

INVESTMENT APPROACH: To seek to invest in undervalued investments. This perceived undervaluation may arise from any number of factors, including technological, market motivation, prospective financial engineering opportunities, competition or shareholder apathy. The Company has the flexibility to make investments in a wide range of sectors and markets.

Manager & Secretary: ICM Limited Registered Office: Trinity Hall, 43 Cedar Avenue, Hamilton HM 12, Bermuda UK Contact: Telephone: 01372 271 486 Fax: 01372 271 495

ORDINARY SHARES	
NAV at launch of UIT	99.47p
NAV (cum income)	250.46p
Share Price	163.50p
(Discount)/Premium to Diluted NAV	(34.7%)
Annual average compound return (including dividends)*	12.2%
Historic Dividend Yield	6.0%
Shares in issue	99,157,214
Ticker	UTL.L

^{*}Proforma based on existing capital structure at launch of UIT

ZDP SHARES	2014	2016	2018
Accrued Capital Entitlement	149.91p	149.91p	108.53p
Share Price	157.50p	162.88p	114.25p
(Discount)/Premium to NAV	5.1%	8.7%	5.3%
ZDP Cover*	5.59x	2.60x	1.77x
Yield to Redemption*	4.0%	4.8%	6.3%
ZDP Redemption Value	167.60p	192.78p	160.52p
Shares in issue	47,500,000	47,500,000	49,842,413
Ticker	UTLB.L	UTLC.L	UTLD.L

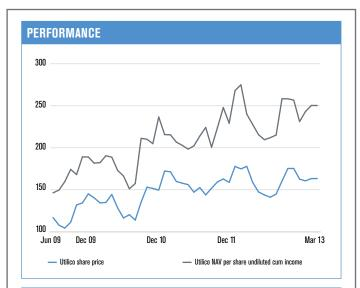
^{*}based on final redemption values

CAPITAL STRUCTURE	
Gross Assets less Current Liabilities	£493.6m
Bank and other Debt	£48.9m
ZDP shares 2014	£71.5m
ZDP shares 2016	£71.5m
ZDP shares 2018	£53.4m
Shareholders' Funds (Ordinary Shares)	£248.3m
	£493.6m
Gearing* (based on AIC definition)	96.7%

 $^{^{\}star}$ GEARING AIC – standardised gearing calculation as recommended by the AIC is now based on net assets

KEY DATES			
Launch Date*	Aug 2003		
Year End	30 June	2014 ZDP Shares Expiry	31 Oct 14
AGM Date	November	2016 ZDP Shares Expiry	31 Oct 16
Ex-Dividend Dates	Mar & Sep	2018 ZDP Shares Expiry	31 Oct 18
Dividend Paid Dates	Mar & Oct		

 $^{^\}star$ Utilico Investment Trust plc ("UIT") – Utilico Investments Limited's predecessor



PERFORMANCE (total return including dividends)					
	1 month	3 months	1 year	3 years	Inception
Share Price	3.8%	4.3%	(2.7%)	45.9%	135.4%
Net Asset Value	2.5%	11.0%	8.4%	48.9%	190.2%

ROLLING 12 MONTH PERFORMANCE (total return including dividends)					
12 months to	Mar 13	Mar 12	Mar 11	Mar 10	Mar 09
Share Price	(2.7%)	15.5%	31.1%	72.0%	(67.3%)
Net Asset Value	8.4%	19.3%	17.4%	48.8%	(55.8%)

INVESTMENT MANAGER

Utilico Investments Limited is managed by ICM Limited. ICM is a Bermuda company and has assets under management of $\mathfrak L1.5$ bn. Further information regarding ICM Limited is available on the company's website at **www.icm.bm**

TEAM	BOAR
Duncan Saville	Roge
Charles Jillings	Peter
Jacqueline Broers	Micha
Jonathan Groocock	Susai
Mark Lebbell	Eric S
	Warre

BOARD
Roger Urwin
Peter Burrows
Michael Collier
Susan Hansen
Eric Stobart
Warren McLeland (alternate Director)

MANAGEMENT & ADMINISTRATIVE FEES			
Investment Adviser Fee	0.5%		
Administration Fee	£295k		
Performance Fee	15% of the outperformance over benchmark subject to "high water" mark		





UTILICO INVESTMENTS LIMITED



PERFORMANCE

Utilico's cum income NAV was 250.46p at the end of March. This represents a gain of 2.5%, adjusting for the 6.25p in dividends that went ex dividend during the month.

Equity markets were mixed in March. The US markets were strong throughout the month, with the Dow Jones Industrial Average and the S&P 500 both ending the month on record highs. In Europe, the FTSE 100 and the DAX posted 5-year highs in the middle of March, but then weakened as details of the rescue proposals for Cyprus became apparent.

There was a mixed picture in the emerging markets, with the MSCI Emerging Markets Index (Sterling Adjusted) declining by 1.7% in March.

Sterling continued to decline against major currencies in early March, although recovered somewhat to end the month broadly unchanged against the US Dollar and up 2.1% against the Euro. Sterling remained weak against the Australasian currencies with the Australian Dollar up 1.6% and the New Zealand up 1.0% in March.

The gold price rose 1.1% to close at \$1598.75/oz.

PORTFOLIO

The NAV gain was due primarily to solid performances from the three largest stocks in the top 10, Resolute Mining (up 1.1%), Infratil (up 1.0%) and Utilico Emerging Markets (up 1.9%).

New Zealand Oil and Gas, with a share price decline of 8.1%, was the largest faller, although a dividend payment was attributable for around half of the decline.

Purchases during the month amounted to \$0.8m and realisations totalled \$7.5m.

During the month Bermuda National Limited ('BNL') entered into an agreement to buy 62.5% of JO Hambro Investment Management Limited from Credit Suisse. To support BNL, Utilico has agreed to exercise the majority of its bonus issued warrants which will result in a further investment into BNL of approximately £10.0m.

DEBT & CASH

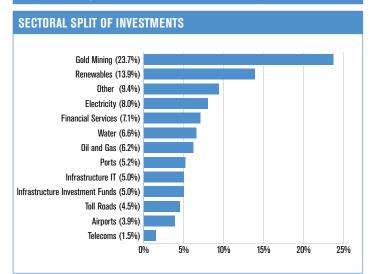
Utilico sold 1.4m 2018 ZDP shares into the market in March at an average price of 112.69p. At the month end, Utilico held 8.6m 2018 ZDP shares.

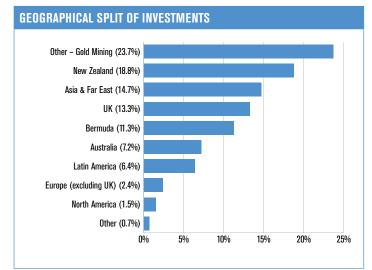
Bank debt was reduced by £5m to £45m, with all borrowings in Sterling. The Company's currency hedges of NZ\$126.0m, €11.9m and A\$11.3m remained in place.

OTHER

The ordinary share price was unchanged at 163.5p, although the 6.25p dividend entitlement went ex dividend during the month, giving a total return to shareholders of 4.0% for the month. The discount was unchanged at 34.7%.

TOP	TEN HOLDINGS ON A LOOK THROUGH BASIS	
		% of gross assets
1	Resolute Mining Limited	22.4%
2	TrustPower	9.2%
3	Bermuda National Limited	6.3%
4	Renewable Energy Generation Limited	3.7%
5	Vix Group (unlisted)	3.6%
6	Infratil Energy Australia	3.6%
7	Jersey Electricity plc	2.7%
8	New Zealand Oil & Gas Ltd	2.6%
9	Eastern Water Resources PCL	2.5%
10	Z Energy	2.3%
	Total Top 10	58.9%





This document is only directed at persons in the United Kingdom who are investment professionals as defined in Article 19 of the Financial Services and Markets Act 2000 (Financial Promotion) Order 2005, high net worth companies, unincorporated associations and other persons as defined in Article 49 of that Order or others to whom this document can lawfully be distributed or given, inside the United Kingdom, without approval of an authorised person. Any other person should not rely on it or act on it and any investment or investment activity to which it relates will not be engaged in with them

The information presented on this factsheet is solely for information purposes and is not intended to be, and should not be construed as, an offer or recommendation to buy and sell investments. If you are in any doubt as to the appropriate course of action, we would recommend that you consult your own independent financial adviser, stockbroker, solicitor, accountant or other professional adviser.